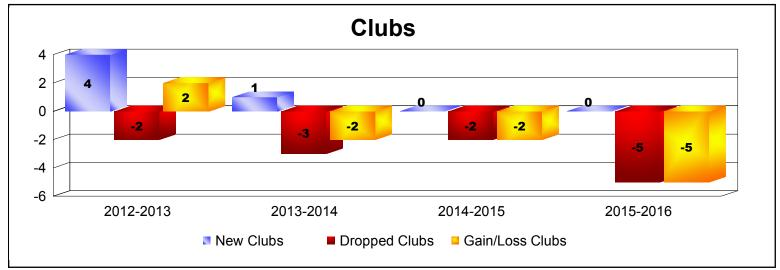
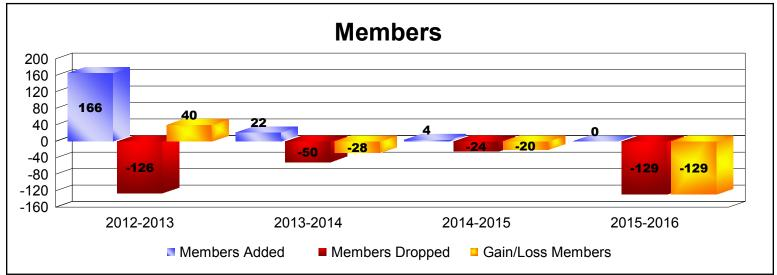
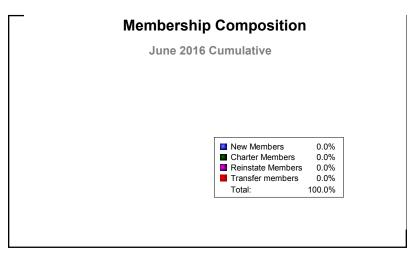
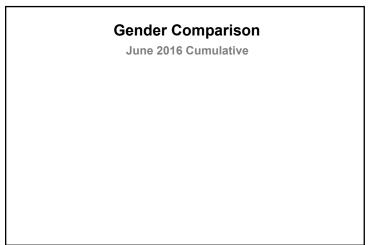
**Disbanded Districts**As of June 2016 Cumulative

Year	New Clubs	Dropped Clubs	Gain/ Loss Clubs	New Members	Charter Members	Reinstate Members	Transfer Members	Total Member Added	Total Members Dropped	Gain/ Loss Members
2012-2013	4	-2	2	31	102	0	33	166	-126	40
2013-2014	1	-3	-2	2	20	0	0	22	-50	-28
2014-2015	0	-2	-2	4	0	0	0	4	-24	-20
2015-2016	0	-5	-5	0	0	0	0	0	-129	-129
Average	1	-3	-2	9	31	0	8	48	-82	-34









MBR0065 Page 1 of 1 7/21/2017 12:53:33PM